University of Florida Police Department

Chief Linda J. Stump-Kurnick

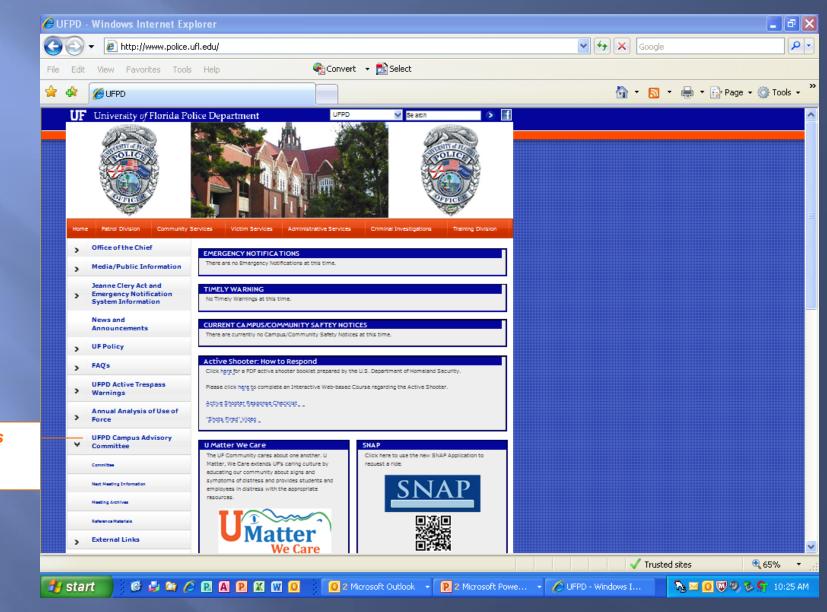




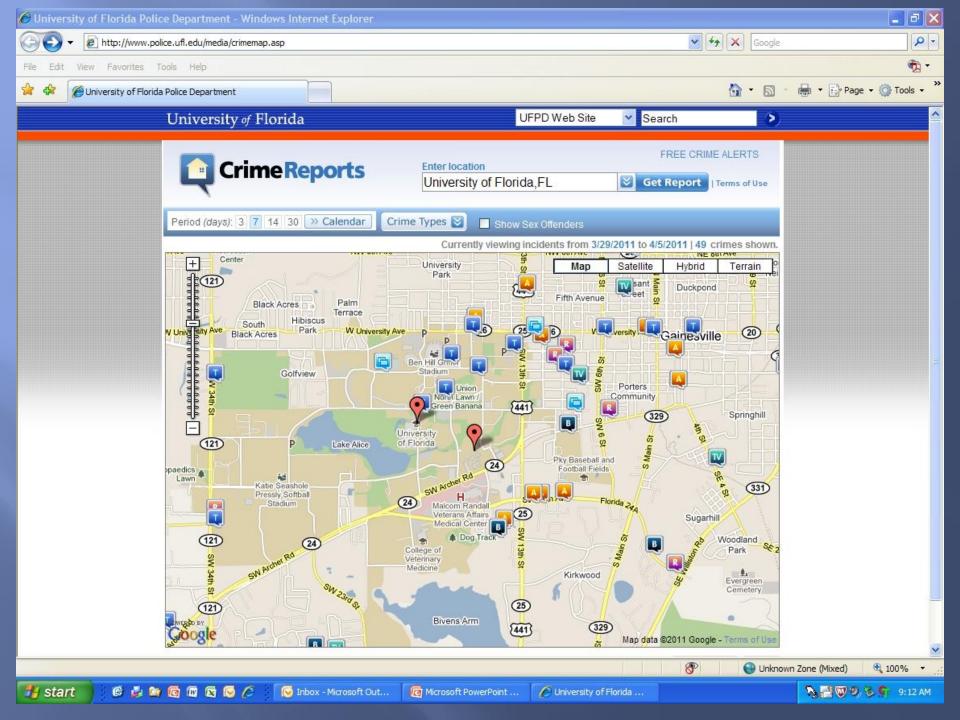
UFPD Response to Resistance Review 2014

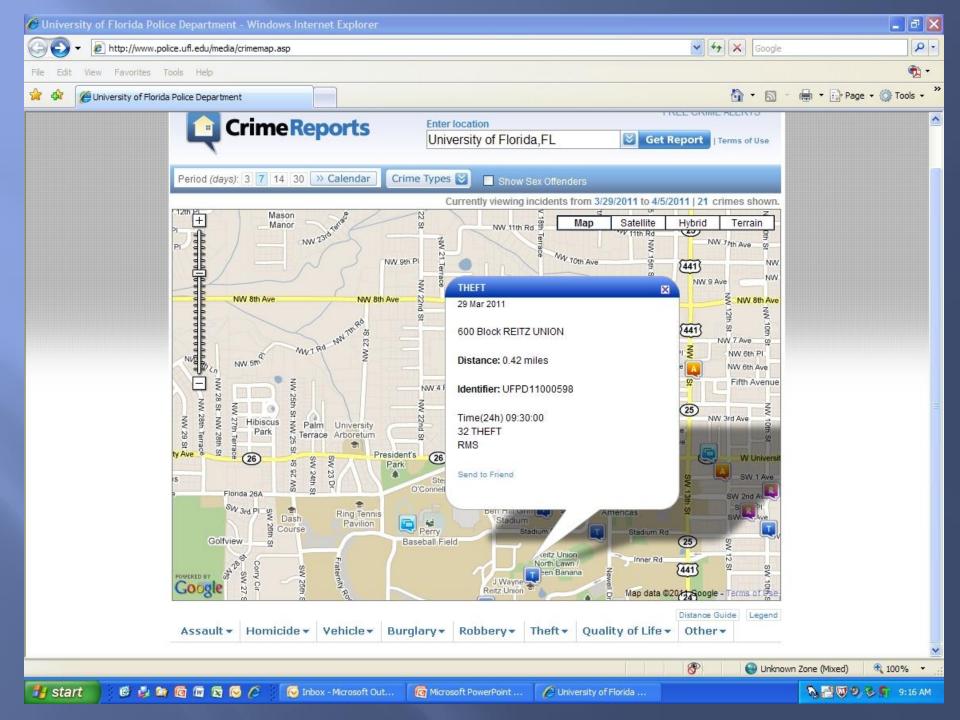
This Presentation Will Provide

- A brief overview of Police Department operations and response to resistance training.
- An overview of response to resistance incidents for 2014.
- A comparison of response to resistance statistics with local law enforcement agencies.



"UFPD Campus Advisory Committee"





UFPD

Major Divisions:Criminal Investigations DivisionCommunity Services DivisionTraining DivisionPatrol Division

<u>2012</u>	<u>2013</u>	<u>2014</u>	
45,155	34,066	31,549	Calls for service
2896	2460	2569	Reports generated
418	324	374	Arrests/NTAs
149	155	128	Sworn Complaints
135,563	121,438	126,551	SNAP Escorts
332	437	483	RAD (Rape Aggression Defense Training)

Mandated Response to Resistance Training for <u>ALL</u> UFPD Officers

- Police Academy Training
- UFPD Training for New Hires
- UFPD Annual In-Service Training >===



Review/Enhancement of Protocol for Event Management



Arrest for disruption
Escort out
Remind Event leader of opportunities to end event
Request leave
Give warning
Request compliance with event rules

UF Administration (Office of the Dean of Students,

Moderator)

Request Law Enforcement intervention End presentation Give warning

Request compliance

Ushers/Supervisors (students, event staff)





Request compliance with established rules Remind/warn of rules



UFPD Taser Incidents Synopsis

* All deployments regardless if other types of force were also used

	ТО	FAL		TOTAL		ТОТ	FAL
METHOD	2001 - 2012	2013		2014		2001 - 2014	%
		U	F Stude	ents			
Drive Stun	5	0		1		6	54.55%
Darts Fired	4	0		1		5	45.45%
E.	ACTORS	DOCUM	ENTED F	OR TASE	R INCID	ENT	
Active Resistance	7	0		1		8	72.73%
Fighting	3	0		1		4	36.36%
Suicidal	2	0		0		2	18.18%
Drugs	0	0		0		0	0.00%
Alcohol	3	0		2		5	45.45%
Weapon	4	0		0		4	36.36%
Exited Delerium	0	0		0		0	0.00%
Injuries	0	0		0		0	0.00%

Non-Students							
Drive Stun	12	0		0		12	54.55%
Darts Fired	9	1		0		10	45.45%
F	ACTORS	DOCUM	ENTED F	OR TASE	R INCID	ENT	
Active Resistance	16	0		0		16	72.73%
Fighting	10	1		0		11	50.00%
Suicidal	0	0		0		0	0.00%
Drugs	5	0		0		5	22.73%
Alcohol	7	0		0		7	31.82%
Weapon	2	0		0		2	9.09%
Exited Delerium	1	0		0		1	4.55%
Injuries	0	0		0		0	0.00%

Comparison of Response to Resistance Statistics Between Local Law Enforcement Agencies

		2013		7 7- 8-0		2014	
	UFPD	GPD	ACSO		UFPD	GPD	ACSO
CALLS FOR SERVICE	34,066	125,371	97,022		31,549	117,235	99,887
Factor over UFPD		3.7	2.8			3.7	3.2
RESPONSE TO							
RESISTANCE INCIDENTS	2	85	122		2	63	86
Factor over UFPD		42.5	61.0			31.50	43.00
Firearm	0	0	2		0	1	2
Taser	1	36	76		2	18	52
Baton	0	2	0		0	3	0
OC Spray	0	0	0		0	1	0
Hard Empty Hand	1	29	33		0	19	23
К-9	0	18	11		0	21	9

For compatibility purposes these figures do not include the drawing of a firearm, or use of Hobble restraints.

Uniform Crime Reporting Comparison between local agencies

UCR Comparison	2013			2014		
	UFPD	GPD	ACSO	UFPD	GPD	ACSO
Violent Crime	10	806	534	13	817	572
Non-Violent Crime	404	4986	2046	574	4580	2086
Total Part 1 Crimes	414	5792	2580	587	5397	2658
Violent Crime Includes: Murder, Rape, Robbery, and Aggravated Assault/Stalking						
Non-Violent Crime Includes: Burglary, Larceny, and Motor Vehicle Theft						

UFPD Response to Resistance Review

Every response to resistance incident is thoroughly reviewed to determine if it was:

- In compliance with state law.
- In compliance with UFPD directives.
- Reasonable and necessary.

Response to Resistance Analysis 2010-2014

	2010	2011	2012	2013	2014
TOTAL REVIEWS	7	10	12	8	9
Firearm discharged	1				
Firearm displayed	3	5	4	5	4
Taser deployed		1	2	1	2
OC deployed		1	1		
Baton strike					
Hard hand control	2	1	2	1	
Soft Hand control					1
Less Lethal Impact					
Ripp Hobble	1	2	2	1	2
Suspect injured			1		1

Response to Resistance Incident Factors Comparison of 2013 and 2014

INCIDENT FACTORS	2013 (8)	2014 (9)
UF Student	0	3
Call for Service	5	5
Proactive Response	0	3
Traffic Stop	3	1
Stolen Vehicle	0	0
Burglary Response	0	0
Fighting	3	1
Drugs/Alcohol	3	5
Excited Delirium	0	0
Weapons	0	2

2014 UF Alerts Summary http://ufalert.ufl.edu/uf-alert-statistics/

Incident	Number of Messages	Date Issued
Shot Fired – W. University Avenue	2	02/23
Stabbing – Leigh Hall	4	03/03
Timely Warning – NW 17 th Street/W. University Avenue (Battery)	1	03/05
Timely Warning – SW 2 nd Avenue (Armed Robbery)	1	03/12
Power Outage	3	03/17
Timely Warning – W. University Avenue (Theft)	1	04/08
UF Alert Test (SMS Only)	1	04/16
Armed Robbery – NW 18 th Street	2	05/03
Home Invasion – NW 3 rd Place	3	05/17
Timely Warning – SW 8 th Avenue (Lewd/Lascivious Acts)	1	06/11
Shooting – Windmeadows Boulevard	4	06/18
Battery – SW 13 th Street	6	08/31
Attack – SW 13 th Street	4	09/05
Battery – McCarty Hall	6	09/07
Suspicious Subject – Hub	7	09/28
Timely Warning (Sexual Battery)	1	10/19
Timely Warning (Sexual Battery)	1	10/31
UF Alert Test	1	11/14
Timely Warning (Threat via Social Media)	1	12/03
	Total = 50	

UF CSA Program

• The Department of Education (DOE) established the position of the Campus Security Authority (CSA) in accordance with requirements outlined in the *Jeanne Clery Disclosure of Campus Security Policy and Campus Crime Statistics Act*.

•A faculty member may be designated as a UF CSA based on his/her role as a organization advisor.

•All UF CSAs are reminded of their roles/responsibilities, as well as training requirements on a bi-annual basis during the Spring and Fall semesters. These reminders are sent via email correspondence directly to each CSA.

•The bi-annual training consists of viewing the UF CSA training video that is found on-line at <u>http://www.police.ufl.edu/csa-training-video/</u>.

•The UF CSA Coordinator ensures all reports received are reviewed to decide if a UF Alert (Emergency Notification or Timely Warning) is required.

•The UF CSA Coordinator also ensures the incident is documented on both the Daily Crime Log and the University of Florida's Annual Security and Fire Safety Report (ASFSR) which is submitted to the Department of Education and made available to the university community by October 1st.